

CREDIT OPINION

1 December 2020

Update



Rate this Research

RATINGS

St. Galler Kantonalbank

Domicile	St. Gallen, Switzerland
Long Term CRR	Aa1
Туре	LT Counterparty Risk Rating - Fgn Curr
Outlook	Not Assigned
Long Term Debt	Aa2
Туре	Senior Unsecured - Dom Curr
Outlook	Stable
Long Term Deposit	Aa1
Туре	LT Bank Deposits - Fgn Curr
Outlook	Stable

Please see the <u>ratings section</u> at the end of this report for more information. The ratings and outlook shown reflect information as of the publication date.

Contacts

Goetz Thurm, CFA +49.69.70730.773

VP-Senior Analyst
goetz.thurm@moodys.com

Alexander Hendricks, +49.69.70730.779
CFA

Associate Managing Director alexander.hendricks@moodys.com

» Contacts continued on last page

CLIENT SERVICES

Americas	1-212-553-1653
Asia Pacific	852-3551-3077
Japan	81-3-5408-4100
FMFA	44-20-7772-5454

St. Galler Kantonalbank

Update to credit analysis

Summary

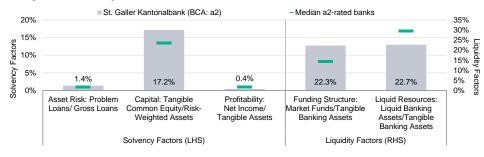
We assign Aa1(stable)/P-1 backed deposit ratings and a Aa2(stable) backed senior unsecured debt rating to <u>St. Galler Kantonalbank</u> (SGKB). Furthermore, we assign an a2 Baseline Credit Assessment (BCA) and an a1 Adjusted BCA to SGKB.

SGKB's Aa1 backed deposit ratings reflect its a2 BCA, one notch rating uplift from affiliate support, because of the majority ownership by the Canton of St. Gallen and the bank's important role in the region, and the application of our Advanced Loss Given Failure (LGF) analysis to its liabilities. We do not incorporate rating uplift from sovereign government support for SGKB's deposit ratings due to the bank's small domestic market share and low importance to the Swiss banking system.

SGKB's a2 BCA reflects the bank's sound asset quality, despite significant geographical concentrations, adequate capitalization, and moderate profitability. Its liquidity and funding profiles are relatively balanced, with the bank benefiting from the deficiency guarantee provided by the Canton of St. Gallen, which results in low funding costs and strong market access even in a more stressed environment.

The bank's credit profile, in particular asset quality and profitability, could be challenged by a deterioration of the operating environment in Switzerland resulting from the coronavirus outbreak.

Exhibit 1
Rating Scorecard - Key financial ratios



Source: Moody's Financial Metrics

This report was republished on 3 December 2020 to correct the cover page ratings table and Exhibit 13.

Credit strengths

- » The Canton of St. Gallen provides a deficiency guarantee (fully guaranteeing all the bank's senior liabilities)
- » The bank's solid capital ratios provide a growing buffer against downside risks
- » Market funding reliance is balanced by the deficiency guarantee of the canton

Credit challenges

- » Geographically concentrated loan book with significant exposure to residential real estate
- » Only moderate profitability

Outlook

The stable outlook reflects our expectation that the key credit metrics of SGKB, including its liability structure, will remain broadly unchanged. We also do not expect any change in the guarantee framework the canton provides to SGKB.

Factors that could lead to an upgrade

- » Although unlikely given the already high level, SGKB's ratings could be upgraded if the bank's standalone creditworthiness improves significantly, resulting from a combination of materially reduced concentrations risks, significantly higher profitability and an improved combined liquidity profile.
- » The bank's backed senior unsecured debt rating could be upgraded if the creditworthiness of the Canton of St. Gallen improves. The bank's subordinated, junior subordinated, and senior unsecured debt ratings could also benefit from higher rating uplift from our Advanced LGF analysis, if material volumes of additional subordinated instruments were to be issued.

Factors that could lead to a downgrade

- » Downward pressure on the bank's ratings could result from a downgrade of the bank's BCA, or from a material deterioration of the canton's creditworthiness. The bank's backed long-term ratings could also be downgraded as result of a change in the bank's liability structure, which could lead to a lower result from our Advanced LGF analysis.
- » The bank's BCA could be downgraded if its asset risk, predominantly from its real estate lending book, would increase as reflected in sustainably higher problem loans, combined with lower cushions from its capital ratios and depressed profitability. Furthermore, a deteriorating liquidity profile could exert downwards rating pressure.

This publication does not announce a credit rating action. For any credit ratings referenced in this publication, please see the ratings tab on the issuer/entity page on www.moodys.com for the most updated credit rating action information and rating history.

Key indicators

Exhibit 2
St. Galler Kantonalbank (Consolidated Financials) [1]

	06-20 ²	12-19 ²	12-18 ²	12-17 ²	12-16 ²	CAGR/Avg.3
Total Assets (CHF Billion)	38.8	35.9	33.1	32.6	32.2	5.5 ⁴
Total Assets (USD Billion)	41.0	37.1	33.6	33.5	31.7	7.6 ⁴
Tangible Common Equity (CHF Billion)	2.6	2.6	2.4	2.3	2.1	6.24
Tangible Common Equity (USD Billion)	2.8	2.7	2.4	2.4	2.1	8.3 ⁴
Problem Loans / Gross Loans (%)	1.1	1.1	1.2	2.1	2.1	1.5 ⁵
Tangible Common Equity / Risk Weighted Assets (%)	17.2	17.5	16.2	15.9	14.9	16.3 ⁶
Problem Loans / (Tangible Common Equity + Loan Loss Reserve) (%)	11.6	10.9	12.4	22.1	23.1	16.0 ⁵
Net Interest Margin (%)	0.8	0.9	0.9	0.9	1.0	0.9 ⁵
PPI / Average RWA (%)	1.4	1.3	1.2	1.3	1.2	1.3 ⁶
Net Income / Tangible Assets (%)	0.4	0.5	0.5	0.5	0.5	0.5 ⁵
Cost / Income Ratio (%)	56.9	59.9	62.2	59.9	59.8	59.7 ⁵
Market Funds / Tangible Banking Assets (%)	23.9	22.3	17.3	19.1	21.0	20.7 ⁵
Liquid Banking Assets / Tangible Banking Assets (%)	27.1	22.7	19.0	18.9	19.0	21.3 ⁵
Gross Loans / Due to Customers (%)	113.6	119.5	116.5	119.2	120.5	117.9 ⁵

[1] All figures and ratios are adjusted using Moody's standard adjustments. [2] Basel III - fully loaded or transitional phase-in; LOCAL GAAP. [3] May include rounding differences because of the scale of reported amounts. [4] Compound annual growth rate (%) based on the periods for the latest accounting regime. [5] Simple average of periods for the latest accounting regime. [6] Simple average of Basel III periods.

Sources: Moody's Investors Service and company filings

Profile

SGKB is a Swiss cantonal bank that operates mainly in the Canton of St. Gallen and Appenzell-Ausserrhoden, providing savings and credit services, as well as wealth management solutions to individuals and small and medium-sized businesses. The bank was founded in 1868 as a government-owned credit institution to promote regional economic development. As of 30 June 2020, the bank operated through a network of 38 banking outlets (including two German offices in Frankfurt and Munich) and employed about 1,100 full-time equivalent employees. As of the same date, the Canton of St. Gallen was the largest shareholder of the bank, with a 51% stake, which was reduced from 54.8% following a capital increase in May 2019. The canton is required by law to hold at least 51% of the bank's shares, which have been listed on the SIX Swiss Exchange since 2001.

For more information, please see our Swiss Banking System Profile.

Weighted Macro Profile of Strong (+)

SGKB is focused on the Swiss market and its Weighted Macro Profile is therefore Strong (+), in line with the <u>Macro Profile</u> of Switzerland. The bank also has limited operations in Germany.

Recent developments

The coronavirus pandemic will cause an unprecedented shock to the global economy. The full extent of the economic downswing will be unclear for some time; however, G-20 economies, as well as Switzerland (Aaa stable), will contract in 2020. In Switzerland, the coronavirus outbreak adds to late-cycle risks for Swiss banks and the recession in 2020 will weigh on the banks' asset quality and profitability. We expect fiscal policy measures implemented by the Swiss sovereign and the Swiss cantons during the first and second waves of the pandemic to mitigate the economic contraction caused by the outbreak.

During the first wave, on 4 May 2020, the Swiss Parliament extended the coronavirus relief package, which, among other measures, increased the guarantee framework for liquidity loans to small and medium-sized enterprises (SME) to CHF 40 billion from the CHF 20 billion that were approved on 23 March 2020. Under the guarantee framework, the Swiss government guaranteed 100% of loans amounting to CHF 0.5 million or less, while loans ranging from CHF 0.5 million to CHF 20 million were 85% guaranteed 1. Switzerland's banks are also supported by the country's reduced working-hour scheme, which has softened the increase in the unemployment rate, as well as by regulatory forbearance measures, such as the revocation of the 2% countercyclical capital buffer for domestic residential mortgage exposures and the temporary exclusion of central bank cash holdings from the leverage ratio². During the second wave of

the pandemic, the Swiss government has so far approved CHF 800 million of support to be provided to the economy, while the Swiss cantons will shoulder more than CHF 300 million.

In the current coronavirus-induced recession and its aftermath, capital levels will be a key differentiator of credit profiles among banks. Generally, banks are facing a sharp deterioration in asset quality and reductions in profitability from already low levels, while central banks are providing extraordinary levels of liquidity and governments have strong incentives to support banking systems to foster an eventual recovery. Thus, when comparing a bank to its peers, the level of capital with which it entered this recession and its ability to retain capital throughout the next several years take on particular importance.

Detailed credit considerations

Narrow geographical focus and loan-loss coverage are key drivers for asset risk

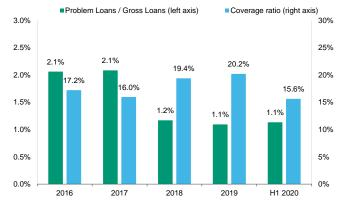
We assign an a2 Asset Risk score to SGKB, which is set two notches below the aa3 initial score. The negative adjustment reflects the bank's narrow geographical footprint and its more limited loan-loss coverage than that of its peers.

With problem loans/gross loans of 1.1% as of the end of June 2020, SGKB's problem loan ratio is now more in line with that of its closest Swiss banking peers, although its coverage ratio of 15.6% is low when compared with its peers. The bank's exposure to regional corporates, and small and medium-sized enterprises results in somewhat higher problem loan ratios than what is reported in traditional retail mortgage loans. However, we believe that SGKB's risk management and controls allow for adequate assessment of the bank's inherent asset-quality risk, aided by a fair degree of diversification in its corporate loan book.

SGKB's mortgage loan book (CHF 25.0 billion as of the end of June 2020), which is concentrated in the Canton of St. Gallen and Appenzell-Ausserrhoden, grew at a compound average growth rate of 4.6% during 2008-19, compared with 4.0% for the Swiss market, partially driven by the takeover of Vadian Bank in 2014. Although growth had slowed to 2.5% in 2018, the mortgage book expanded again by 4.2% in 2019, which, in combination with the previous expansion of the mortgage book, increased the bank's susceptibility to potential shocks from the domestic real estate markets. However, we believe the bank is well positioned to absorb the impact of the mortgage book expansion with limited pressure on its capitalisation (for further details, see our report Swiss cantonal banks can absorb house price shock). The bank's loan book is also highly granular, with only a small proportion having loan-to-value ratios above 60%.

In the first half of 2020, the growth in the SGKB's mortgage book slowed to 2.4% on an annualised basis because of the coronavirus pandemic and the associated lockdown and decline in economic activity. Nonetheless, SGKB still outgrew the Swiss mortgage market, which grew by 1.8% on an annualised basis during the period.

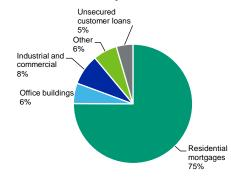
Exhibit 3
SGKB's stock of problem loans decreased
Coverage ratio remains below that of its peers



The problem loan ratio is in accordance with our definition; since 2018, according to IFRS 9 reporting standards

Source: Company reports and Moody's Investors Service

Exhibit 4
SGKB's loan book largely consists of residential mortgages
Total loan book: CHF 27.0bn as of year-end 2019



Source: Company reports and Moody's Investors Service

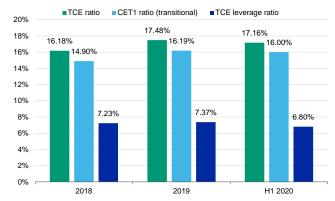
Solid capital ratios provide a growing buffer against downside risks

We assign a aa2 Capital score to SGKB, in line with the initial score. Our evaluation reflects the bank's tangible common equity (TCE) ratio of 17.2% as of 30 June 2020, slightly down from 17.5% as of year-end 2019, as well as its solid leverage ratios.

On 27 May 2019, SGKB completed a CHF 176.5 million capital increase, which bolstered the bank's Common Equity Tier 1 (CET1) capital ratio by about one percentage point. Previously, SGKB's total regulatory capitalisation had benefitted from the issuance of new high-trigger AT1 and Tier 2 instruments in 2017. Overall, this helped to lift the bank's total capital ratio to 17.5% as of 30 June 2020 from 15.6% as of year-end 2016, providing a solid buffer against the 12.0% minimum total capital ratio requirement that the Swiss regulator FINMA has set for SGKB, given its classification as a Category 3 banking institution. On a CET1 basis, SGKB reported a 16.0% ratio as of 30 June 2020, which was slightly down from 16.2% as of year-end 2019 due to balance sheet and, hence, risk-weighted asset (RWA) growth. Compared to the bank's 7.8% minimum CET1 ratio requirement, the bank's headroom is still sizeable.

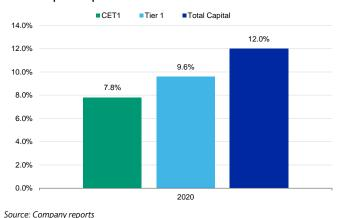
While the bank's risk-based capital ratios declined somewhat in the first half of 2020, the bank reported a slightly improved regulatory leverage ratio of 7.2% as of end-June 2020, compared to 7.0% as of year-end 2019. This was due to the temporary exemption by FINMA, which allows bank's to exclude the deposits held at the Swiss National Bank (SNB) from the calculation of the leverage ratio. Based on our leverage measure of TCE to tangible banking assets, the leverage ratio softened somewhat to 6.8% as of 30 June 2020 from 7.4% as of year-end 2019, reflecting a CHF 2.9 billion or 8.0% increase in the balance sheet. The driver behind the significant balance sheet expansion was an increase in liquid assets following the SNB's decision to increase the amount of sight deposits that banks can hold at 0% interest at the central bank³.

Exhibit 5
SGKB exceeds its capital requirements



TCE = Tangible Common Equity (Moody's calculation); CET1 = Common Equity Tier 1
Source: Company reports and Moody's Investors Service

Exhibit 6 SGKB's capital requirements



Adequate profitability metrics, despite a difficult market environment

We assign a ba1 Profitability score to SGKB, in line with the initial score, which is derived from the bank's 0.4% net income to tangible assets in the first half of 2020. The bank's return on assets has softened somewhat in recent years because of the difficult low-yield environment, which is likely to persist.

With net interest income representing about two thirds of the bank's revenues and margin pressures continuing to bite, SGKB aims to increase the share of fee and commission income from its wealth management operations to balance the impact of the low-yield environment. This strategy is showing first signs of success. Hence, we expect SGKB's profitability, combined with cost discipline, to remain relatively resilient even if risk provisions start to rise again from the extremely low levels prior to the coronavirus crisis.

For the first half of 2020, SGKB reported a slightly improved Moody's-adjusted net income of CHF 84.5 million compared to the first half of 2019, when the bottom line result reached CHF 83.4 million. Higher net fee and commission income (up 12.3% to CHF 64.7 million), which was driven by market volatility during the first wave of the coronavirus pandemic, and increased net interest income (up 4.6% to CHF 156.6 million), because of declining funding costs and carry gains related to the higher negative interest exemption threshold, contributed to better result and were able to offset a 19.7% decline in trading revenues to CHF 16.2 million. Overall revenues

thus increased by 4.9% to CHF 242.0 million, while operating expenses only rose by 0.5% to CHF 137.8 million. Loan loss provisions and other provisions and losses were also still well contained and amounted to a net total of CHF 4.8 million. In the second half of 2020 and in 2021, we expect loan loss provisions to rise, which could result in a temporary period of somewhat depressed earnings at SGKB.

Exhibit 7
SGKB's revenue is driven by net interest income



*annualised 1H 2020 figures

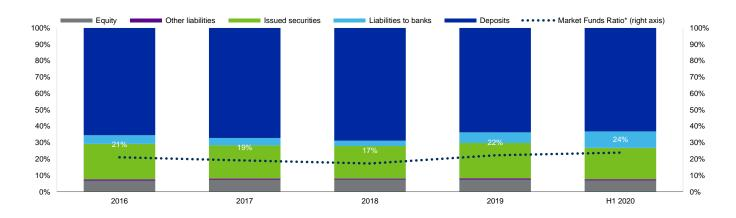
Sources: Company reports and Moody's Investors Service

Excellent access to capital markets and higher recourse to covered bonds imply strong market funding quality

The a1 assigned Funding Structure score is positioned three notches above the initial score. The score takes into account the deficiency guarantee provided by the Canton of St. Gallen on the bank's senior obligations.

Following several years of declines, SGKB's share of market funding has increased again in 2019 and the first half of 2020 because of the increase in the amount of sight deposits that banks can hold at 0% interest at the SNB, which are refinanced by market funding sources at negative rates in order to generate carry income. The bank's market funding increasingly consists of covered bonds (CHF 4.2 billion as of 30 June 2020), limiting potential interest rate and refinancing risks for the bank, given its more matched asset-liability profile.

Exhibit 8
SGKB has a strong deposit franchise
Market funds ratio recently increased again



*Market funding ratio = Market funds/tangible banking assets. Sources: Company reports and Moody's Investors Service

Market funding also comprised CHF 3.9 billion of interbank deposits and CHF 3.2 billion of senior unsecured funding as of the end of June 2020. Based on year-end 2019 data, 59% of the bank's covered bonds and 36% of its unsecured funding will mature after 2025. SGKB's main funding source, however, remains its customer deposit base, which amounted to CHF 24.2 billion as of the end of June 2020 (62% of total assets; including Kassenobligationen), up from CHF 22.6 billion as of year-end 2019.

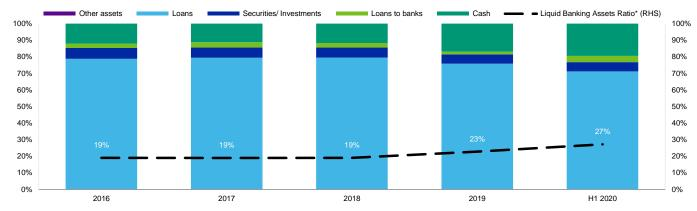
SGKB's liquid resources are adequate considering its market funding reliance

We assign a baa1 Liquid Resources score to SGKB, in line with the initial score, reflecting the bank's increased liquidity balances following the SNB's consecutive increase in the negative interest exemption threshold in November 2019 and April 2020.

As a share of tangible banking assets, SGKB's liquid assets of 27.1% exceeded the bank's market funds of 23.9% as of 30 June 2020. Although some of its domestic peers still have stronger reserves compared with their market funding reliance, we do regard the bank's liquid resources as adequate, also in light of the term structure of the market funding and the available guarantee, with both factors limiting refinancing risks.

As of year-end 2019, the bank reported cash and interbank assets of CHF 6.6 billion and a liquid financial investment book of CHF 1.5 billion, which together comprised 22.7% of its total balance sheet. Within the first six months of 2020, SGKB's cash and interbank assets increased to CHF 9.0 billion, as a result of the higher volumes of sight deposits that can be placed at the SNB at 0% interest. Together with its CHF 1.5 billion investment portfolio, which was broadly unchanged from year-end 2019, liquid assets thus represented 27.1% of SGKB's balance sheet as of 30 June 2020, while he bank's Liquidity Coverage Ratio (LCR) stood at 147% as of the same date.





^{*}Liquid banking assets ratio = Liquid assets/tangible banking assets. Sources: Company reports and Moody's Investors Service

Environmental, social and governance (ESG) considerations

In line with our general view on the banking sector, SGKB has a low exposure to environmental risks (see our <u>Environmental risks heat map</u>⁴ for further information).

For social risks, we also place SGKB in line with our general view for the banking sector, which indicates a moderate exposure (see our <u>Social risk heat map</u>⁵). This includes considerations in relation to the rapid and widening spread of the coronavirus outbreak, given the substantial implications for public health and safety and deteriorating global economic outlook, creating a severe and extensive credit shock across many sectors, regions and markets.

Governance is highly relevant for SGKB, as it is to all participants in the banking industry. Governance risks are largely internal, rather than externally driven, and for SGKB, we do not have any particular governance concern⁶. Nonetheless, corporate governance remains a key credit consideration and requires ongoing monitoring.

Notching considerations

Affiliate support

SGKB benefits from parental support from the Canton of St. Gallen. Parental support reduces the probability of default, as it would be available to stabilise a distressed bank and not just compensate for losses in resolution.

We consider a high level of support, reflecting that the Canton of St. Gallen owns 51% of the share capital of SGKB, which, combined with the bank's economic and social role as a cantonal bank in the region, provides an incentive for the canton to inject capital into SGKB prior to failure, in case of need. In this assessment, we also consider the deficiency guarantee, which is an incentive for the canton to inject capital prior to failure. Parental support provides one notch of rating uplift from the a2 BCA, leading to an a1 Adjusted BCA.

Loss Given Failure analysis

SGKB is subject to Swiss banking regulations, which we consider an operational resolution regime. We therefore apply our Advanced LGF analysis, which takes into consideration the risks faced by the different debt and deposit classes across the liability structure at failure. In our Advanced LGF analysis, we assign a 100% probability to deposits being preferred to senior unsecured debt, thereby reflecting depositor preference by law in Switzerland.

We further assume residual tangible common equity of 3% and losses post-failure of 8% of tangible banking assets. In addition, we assume a 26% share of deposits being "junior" wholesale deposits, for which we factor in a 25% run-off prior to failure, while we assume a 5% run-off in preferred deposits. These ratios are in line with our standard assumptions. The results of our Advanced LGF analysis are:

- » For deposits and counterparty risk liabilities, our LGF analysis indicates an extremely low loss-given-failure, leading us to position their Preliminary Rating Assessments at aa1, three notches above the a1 Adjusted BCA.
- » For senior unsecured debt, our LGF analysis indicates a low loss-given-failure, leading us to position its Preliminary Rating Assessment at aa3, one notch above the a1 Adjusted BCA.
- » For subordinated debt and junior subordinated debt (tier 2 hybrid instrument with a contractual write-down), our LGF analysis indicates a high loss-given-failure, leading us to position their Preliminary Rating Assessments at a2, one notch below the a1 Adjusted BCA (we deem it unlikely that the regulator will differentiate between the legacy Tier 2 instruments that are subject to bail-in and the new point of non-viability securities that have a contractual write-down or conversion in a theoretical bail-in situation).

Government support

We assess SGKB as government-backed by its regional authority, the Canton of St. Gallen, since it provides an explicit deficiency guarantee for its unsubordinated obligations.

However, since we expect that the Canton of St. Gallen will provide some support to SGKB prior to failure, and given the uplift provided by our Advanced LGF analysis for the bank's senior obligations, SGKB's backed deposit ratings, its backed Counterparty Risk Ratings and its backed Counterparty Risk Assessment do not benefit from further government support. The bank's Aa2 backed senior unsecured debt rating, however, incorporates one notch of (regional) government support uplift because of the deficiency guarantee.

SGKB's subordinate, junior subordinate, and high-trigger AT1 instruments are not covered by the deficiency guarantee from the Canton of St. Gallen and we therefore assume a low likelihood of support, resulting in no government support uplift for these securities.

We also do not incorporate rating uplift from sovereign government support for SGKB's senior ratings due to the bank's small domestic market share and low importance to the Swiss banking system.

High-trigger AT1 securities

The Baa1(hyb) rating assigned to the high-trigger, undated, deeply subordinated AT1 preferred stock non-cumulative instrument incorporates several considerations, including the output of its model-based outcome, the determination of the rating level of a non-viability security for SGKB (because the high-trigger AT1 securities incorporate a pre-failure trigger breach risk and cannot be rated above a non-viability security), and possible actions by Swiss Financial Market Supervisory Authority (FINMA) prior to any defined

trigger breach. As such, the Baa1(hyb) rating reflects that FINMA can force the write-down of the high-trigger securities, once SGKB receives extraordinary support from the Canton of St. Gallen to avoid insolvency, which could happen prior to a contractual trigger breach.

Counterparty Risk Ratings

Counterparty Risk Ratings (CRR) are opinions of the ability of entities to honour the uncollateralised portion of non-debt counterparty financial liabilities (CRR liabilities) and also reflect the expected financial losses in the event such liabilities are not honoured. CRR are distinct from ratings assigned to senior unsecured debt instruments and from issuer ratings because they reflect that, in a resolution, CRR liabilities might benefit from preferential treatment compared with senior unsecured debt. Examples of CRR liabilities include the uncollateralised portion of payables arising from derivatives transactions and the uncollateralised portion of liabilities under sale and repurchase agreements.

SGKB's backed CRR are positioned at Aa1/P-1

The CRR are positioned three notches above the a1 Adjusted BCA because of uplift provided by our Advanced LGF analysis.

Counterparty Risk Assessment

The Counterparty Risk Assessment (CR Assessment) is an opinion of how counterparty obligations are likely to be treated if a bank fails and is distinct from debt and deposit ratings in that it (1) considers only the risk of default rather than both the likelihood of default and the expected financial loss suffered in the event of default; and (2) applies to counterparty obligations and contractual commitments rather than debt or deposit instruments. The CR Assessment is an opinion of the counterparty risk related to a bank's covered bonds, contractual performance obligations (servicing), derivatives (e.g., swaps), letters of credit, guarantees and liquidity facilities.

SGKB's backed CR Assessment is positioned at Aa1(cr)/P-1(cr)

The CR Assessment is positioned three notches above the a1 Adjusted BCA because of uplift provided by our Advanced LGF analysis.

Methodology and scorecard

Methodology

The principal methodology we used in rating SGKB was Banks Methodology, published in November 2019.

About Moody's Bank Scorecard

Our Bank Scorecard is designed to capture, express and explain in summary form our Rating Committee's judgment. When read in conjunction with our research, a fulsome presentation of our judgment is expressed. As a result, the output of our scorecard may materially differ from that suggested by raw data alone (though it has been calibrated to avoid the frequent need for strong divergence). The scorecard output and the individual scores are discussed in rating committees and may be adjusted up or down to reflect conditions specific to each rated entity.

Rating methodology and scorecard factors

Exhibit 12

St. Galler Kantonalbank

Macro Factors Weighted Macro Profile Strong	100%					
Weighted Macro Florite Strong	10076					
Factor	Historic Ratio	Initial Score	Expected Trend	Assigned Score	Key driver #1	Key driver #2
Solvency						
Asset Risk						
Problem Loans / Gross Loans	1.4%	aa3	\leftrightarrow	a2	Geographical concentration	Collateral and provisioning coverage
Capital						
Tangible Common Equity / Risk Weighted Assets (Basel III - transitional phase-in)	17.2%	aa2	\leftrightarrow	aa2	Risk-weighted capitalisation	Expected trend
Profitability						
Net Income / Tangible Assets	0.4%	ba1	\leftrightarrow	ba1	Return on assets	Expected trend
Combined Solvency Score		a1		a2		
Liquidity						
Funding Structure						
Market Funds / Tangible Banking Assets	22.3%	baa1	\leftrightarrow	a1	Extent of market funding reliance	Market funding quality
Liquid Resources						
Liquid Banking Assets / Tangible Banking Assets	22.7%	baa1	\leftrightarrow	baa1	Stock of liquid assets	Quality of liquid assets
Combined Liquidity Score		baa1		a2		
Financial Profile				a2		
Qualitative Adjustments				Adjustment		
Business Diversification				0		
Opacity and Complexity				0		
Corporate Behavior				0		
Total Qualitative Adjustments				0		
Sovereign or Affiliate constraint				Aaa		
BCA Scorecard-indicated Outcome - Range				a1 - a3		
Assigned BCA				a2		
Affiliate Support notching				-		
Adjusted BCA				a1		

Balance Sheet is not applicable.

Debt Class	De Jure w	aterfal	l De Facto v	vaterfall	Not	Notching		Notching		Assigned	Additional Preliminary	
	Instrument volume + o subordination	rdinati	Instrument on volume + c subordination	rdination	De Jure	De Facto	Notching Guidance vs. Adjusted BCA		Notching	Rating Assessment		
Counterparty Risk Rating	-	-	-	-	-	-	-	3	0	aa1		
Counterparty Risk Assessment	-	-	-	-	-	-	-	3	0	aa1 (cr)		
Deposits	-	-	-	-	-	-	-	3	0	aa1		
Senior unsecured bank debt	-	-	-	-	-	-	-	1	0	aa3		
Dated subordinated bank debt	-	-	-	-	-	-	-	-1	0	a2		
Junior subordinated bank debt	-	-	-	-	-	-	-	-1	0	a2		
Non-cumulative bank preference share:	s -	-	-	-	-	-	-	-1	-2	baa1		

Loss Given Failure notching	Additional notching	Preliminary Rating Assessment	Government Support notching	Local Currency Rating	Foreign Currency Rating
3	0	aa1	-	Aa1	Aa1
3	0	aa1 (cr)	-	Aa1(cr)	
3	0	aa1	-	Aa1	Aa1
1	0	aa3	-	Aa2	
-1	0	a2	-	A2	
-1	0	a2	-	A2 (hyb)	
-1	-2	baa1	-	Baa1 (hyb)	
	3 3 3 1 -1	Failure notching notching 3 0 3 0 3 0 1 0 -1 0 -1 0	Failure notching notching Assessment 3 0 aa1 3 0 aa1 (cr) 3 0 aa1 1 0 aa3 -1 0 a2 -1 0 a2	Failure notching notching Assessment Support notching 3 0 aa1 - 3 0 aa1 (cr) - 3 0 aa1 - 1 0 aa3 - -1 0 a2 - -1 0 a2 -	Failure notching notching Assessment Support notching Rating 3 0 aa1 - Aa1 3 0 aa1 (cr) - Aa1(cr) 3 0 aa1 - Aa1 1 0 aa3 - Aa2 -1 0 a2 - A2 -1 0 a2 - A2 (hyb)

^[1] Where dashes are shown for a particular factor (or sub-factor), the score is based on non-public information.

Source: Moody's Investors Service

Ratings

Exhibit 13

Category	Moody's Rating
ST. GALLER KANTONALBANK	
Outlook	Stable
Bkd Bank Deposits	Aa1/P-1
Bkd Counterparty Risk Rating	Aa1/P-1
Baseline Credit Assessment	a2
Adjusted Baseline Credit Assessment	a1
Bkd Counterparty Risk Assessment	Aa1(cr)/P-1(cr)
Bkd Senior Unsecured -Dom Curr	Aa2
Subordinate -Dom Curr	A2
Jr Subordinate -Dom Curr	A2 (hyb)
Pref. Stock Non-cumulative -Dom Curr	Baa1 (hyb)
Course: Moody's Investors Conice	

Source: Moody's Investors Service

Endnotes

- 1 The liquidity loan programs were terminated on 31 July 2020.
- 2 ZKB decided to not take advantage of this regulatory forbearance measure and will continue to include central bank cash holdings within its reported leverage ratio.
- 3 The SNB raised the negative interest exemption threshold for sight deposits to 25x the minimum reserve requirement from 20x on 1 November 2019, and to 30x on 1 April 2020.
- 4 Environmental risks can be defined as environmental hazards encompassing the impact of air pollution, soil/water pollution, water shortages, and natural and man-made hazards (physical risks). Additionally, regulatory or policy risks, such as the impact of carbon regulation or other regulatory restrictions, including related transition risks such as policy, legal, technology and market shifts, that could impair the evaluation of assets are an important factor. Certain banks could face a higher risk from concentrated lending to individual sectors or operations exposed to the aforementioned risks.
- 5 Social risk considerations represent a broad spectrum, including customer relations, human capital, demographic and societal trends, health and safety, and responsible production. The most relevant social risks for banks arise from the way they interact with their customers. Social risks are particularly high in the area of data security and customer privacy, which is partly mitigated by sizeable technology investments and banks' long track record of handling sensitive client data. Fines and reputational damage because of product mis-selling or other types of misconduct is a further social risk. Societal trends are also relevant in a number of areas, such as shifting customer preferences towards digital banking services increasing information technology costs, ageing population concerns in several countries affecting the demand for financial services or socially driven policy agendas that may translate into regulations that affect banks' revenue bases.
- 6 Corporate governance is a well-established key driver for banks and related risks are typically included in our evaluation of banks' financial profiles. Corporate governance weaknesses can lead to a deterioration in a bank's credit quality, while governance strengths can benefit its credit profile. Further, factors such as specific corporate behaviour, key person risk, insider and related-party risk, strategy and management risk factors, and dividend policy may be captured in individual adjustments to the BCA.

© 2020 Moody's Corporation, Moody's Investors Service, Inc., Moody's Analytics, Inc. and/or their licensors and affiliates (collectively, "MOODY'S"). All rights reserved.

CREDIT RATINGS ISSUED BY MOODY'S INVESTORS SERVICE, INC. AND/OR ITS CREDIT RATINGS AFFILIATES ARE MOODY'S CURRENT OPINIONS OF THE RELATIVE FUTURE
CREDIT RISK OF ENTITIES, CREDIT COMMITMENTS, OR DEBT OR DEBT-LIKE SECURITIES, AND MATERIALS, PRODUCTS, SERVICES AND INFORMATION PUBLISHED BY MOODY'S
(COLLECTIVELY, "PUBLICATIONS") MAY INCLUDE SUCH CURRENT OPINIONS. MOODY'S INVESTORS SERVICE DEFINES CREDIT RISK AS THE RISK THAT AN ENTITY MAY
NOT MEET ITS CONTRACTUAL FINANCIAL OBLIGATIONS AS THEY COME DUE AND ANY ESTIMATED FINANCIAL LOSS IN THE EVENT OF DEFAULT OR IMPAIRMENT. SEE
MOODY'S RATING SYMBOLS AND DEFINITIONS PUBLICATION FOR INFORMATION ON THE TYPES OF CONTRACTUAL FINANCIAL OBLIGATIONS ADDRESSED BY MOODY'S
INVESTORS SERVICE CREDIT RATINGS. CREDIT RATINGS DO NOT ADDRESS ANY OTHER RISK, INCLUDING BUT NOT LIMITED TO: LIQUIDITY RISK, MARKET VALUE RISK, OR
PRICE VOLATILITY. CREDIT RATINGS, NON-CREDIT ASSESSMENTS ("ASSESSMENTS"), AND OTHER OPINIONS INCLUDED IN MOODY'S PUBLICATIONS ARE NOT STATEMENTS
OF CURRENT OR HISTORICAL FACT. MOODY'S PUBLICATIONS MAY ALSO INCLUDE QUANTITATIVE MODEL-BASED ESTIMATES OF CREDIT RISK AND RELATED OPINIONS OR
COMMENTARY PUBLISHED BY MOODY'S ANALYTICS, INC. AND/OR ITS AFFILIATES. MOODY'S CREDIT RATINGS, ASSESSMENTS, OTHER OPINIONS AND PUBLICATIONS ARE NOT
AND DO NOT PROVIDE INVESTMENT OR FINANCIAL ADVICE, AND MOODY'S CREDIT RATINGS, ASSESSMENTS, OTHER OPINIONS AND PUBLICATIONS ARE NOT
AND DO NOT PROVIDE RECOMMENDATIONS TO PURCHASE, SELL, OR HOLD PARTICULAR SECURITIES. MOODY'S CREDIT RATINGS, ASSESSMENTS, OTHER OPINIONS AND
PUBLICATIONS DO NOT COMMENT ON THE SUITABILITY OF AN INVESTMENT FOR ANY PARTICULAR FLOAT HAT EACH INVESTOR WILL, WITH DUE CARE, MAKE ITS OWN STUDY
AND EVALUATION OF EACH SECURITY THAT IS UNDER CONSIDERATION FOR PURCHASE. HOLDING. OR SALE.

MOODY'S CREDIT RATINGS, ASSESSMENTS, OTHER OPINIONS, AND PUBLICATIONS ARE NOT INTENDED FOR USE BY RETAIL INVESTORS AND IT WOULD BE RECKLESS AND INAPPROPRIATE FOR RETAIL INVESTORS TO USE MOODY'S CREDIT RATINGS, ASSESSMENTS, OTHER OPINIONS OR PUBLICATIONS WHEN MAKING AN INVESTMENT DECISION. IF IN DOUBT YOU SHOULD CONTACT YOUR FINANCIAL OR OTHER PROFESSIONAL ADVISER. ALL INFORMATION CONTAINED HEREIN IS PROTECTED BY LAW, INCLUDING BUT NOT LIMITED TO, COPYRIGHT LAW, AND NONE OF SUCH INFORMATION MAY BE COPIED OR OTHERWISE REPRODUCED, REPACKAGED, FURTHER TRANSMITTED, TRANSFERRED, DISSEMINATED, REDISTRIBUTED OR RESOLD, OR STORED FOR SUBSEQUENT USE FOR ANY SUCH PURPOSE, IN WHOLE OR IN PART, IN ANY FORM OR MANNER OR BY ANY MEANS WHATSOEVER, BY ANY PERSON WITHOUT MOODY'S PRIOR WRITTEN CONSENT.

MOODY'S CREDIT RATINGS, ASSESSMENTS, OTHER OPINIONS AND PUBLICATIONS ARE NOT INTENDED FOR USE BY ANY PERSON AS A BENCHMARK AS THAT TERM IS DEFINED FOR REGULATORY PURPOSES AND MUST NOT BE USED IN ANY WAY THAT COULD RESULT IN THEM BEING CONSIDERED A BENCHMARK.

All information contained herein is obtained by MOODY'S from sources believed by it to be accurate and reliable. Because of the possibility of human or mechanical error as well as other factors, however, all information contained herein is provided "AS IS" without warranty of any kind. MOODY'S adopts all necessary measures so that the information it uses in assigning a credit rating is of sufficient quality and from sources MOODY'S considers to be reliable including, when appropriate, independent third-party sources. However, MOODY'S is not an auditor and cannot in every instance independently verify or validate information received in the rating process or in preparing its Publications.

To the extent permitted by law, MOODY'S and its directors, officers, employees, agents, representatives, licensors and suppliers disclaim liability to any person or entity for any indirect, special, consequential, or incidental losses or damages whatsoever arising from or in connection with the information contained herein or the use of or inability to use any such information, even if MOODY'S or any of its directors, officers, employees, agents, representatives, licensors or suppliers is advised in advance of the possibility of such losses or damages, including but not limited to: (a) any loss of present or prospective profits or (b) any loss or damage arising where the relevant financial instrument is not the subject of a particular credit rating assigned by MOODY'S.

To the extent permitted by law, MOODY'S and its directors, officers, employees, agents, representatives, licensors and suppliers disclaim liability for any direct or compensatory losses or damages caused to any person or entity, including but not limited to by any negligence (but excluding fraud, willful misconduct or any other type of liability that, for the avoidance of doubt, by law cannot be excluded) on the part of, or any contingency within or beyond the control of, MOODY'S or any of its directors, officers, employees, agents, representatives, licensors or suppliers, arising from or in connection with the information contained herein or the use of or inability to use any such information.

NO WARRANTY, EXPRESS OR IMPLIED, AS TO THE ACCURACY, TIMELINESS, COMPLETENESS, MERCHANTABILITY OR FITNESS FOR ANY PARTICULAR PURPOSE OF ANY CREDIT RATING, ASSESSMENT, OTHER OPINION OR INFORMATION IS GIVEN OR MADE BY MOODY'S IN ANY FORM OR MANNER WHATSOEVER.

Moody's Investors Service, Inc., a wholly-owned credit rating agency subsidiary of Moody's Corporation ("MCO"), hereby discloses that most issuers of debt securities (including corporate and municipal bonds, debentures, notes and commercial paper) and preferred stock rated by Moody's Investors Service, Inc. have, prior to assignment of any credit rating, agreed to pay to Moody's Investors Service, Inc. for credit ratings opinions and services rendered by it fees ranging from \$1,000 to approximately \$2,700,000. MCO and Moody's Investors Service also maintain policies and procedures to address the independence of Moody's Investors Service credit ratings and credit rating processes. Information regarding certain affiliations that may exist between directors of MCO and rated entities, and between entities who hold credit ratings from Moody's Investors Service and have also publicly reported to the SEC an ownership interest in MCO of more than 5%, is posted annually at www.moodys.com under the heading "Investor Relations — Corporate Governance — Director and Shareholder Affiliation Policy."

Additional terms for Australia only: Any publication into Australia of this document is pursuant to the Australian Financial Services License of MOODY'S affiliate, Moody's Investors Service Pty Limited ABN 61 003 399 657AFSL 336969 and/or Moody's Analytics Australia Pty Ltd ABN 94 105 136 972 AFSL 383569 (as applicable). This document is intended to be provided only to "wholesale clients" within the meaning of section 761G of the Corporations Act 2001. By continuing to access this document from within Australia, you represent to MOODY'S that you are, or are accessing the document as a representative of, a "wholesale client" and that neither you nor the entity you represent will directly or indirectly disseminate this document or its contents to "retail clients" within the meaning of section 761G of the Corporations Act 2001. MOODY'S credit rating is an opinion as to the creditworthiness of a debt obligation of the issuer, not on the equity securities of the issuer or any form of security that is available to retail investors.

Additional terms for Japan only: Moody's Japan K.K. ("MJKK") is a wholly-owned credit rating agency subsidiary of Moody's Group Japan G.K., which is wholly-owned by Moody's Overseas Holdings Inc., a wholly-owned subsidiary of MCO. Moody's SF Japan K.K. ("MSFJ") is a wholly-owned credit rating agency subsidiary of MJKK. MSFJ is not a Nationally Recognized Statistical Rating Organization ("NRSRO"). Therefore, credit ratings assigned by MSFJ are Non-NRSRO Credit Ratings. Non-NRSRO Credit Ratings are assigned by an entity that is not a NRSRO and, consequently, the rated obligation will not qualify for certain types of treatment under U.S. laws. MJKK and MSFJ are credit rating agencies registered with the Japan Financial Services Agency and their registration numbers are FSA Commissioner (Ratings) No. 2 and 3 respectively.

MJKK or MSFJ (as applicable) hereby disclose that most issuers of debt securities (including corporate and municipal bonds, debentures, notes and commercial paper) and preferred stock rated by MJKK or MSFJ (as applicable) have, prior to assignment of any credit rating, agreed to pay to MJKK or MSFJ (as applicable) for credit ratings opinions and services rendered by it fees ranging from JPY125,000 to approximately JPY250,000,000.

MJKK and MSFJ also maintain policies and procedures to address Japanese regulatory requirements.

REPORT NUMBER 1254077

Contacts

Simon Boemer +49.69.70730.892

Associate Analyst

simon.boemer@moodys.com

CLIENT SERVICES

 Americas
 1-212-553-1653

 Asia Pacific
 852-3551-3077

 Japan
 81-3-5408-4100

 EMEA
 44-20-7772-5454

